

Induced Radioactivity

Beginners' FLUKA Course

FLUKA-Implementation – *History - 1*

1995 – Offline evolution:

An offline code (usrsuwev.f) is distributed together with FLUKA, which allows the offline computation of the time evolution of a radionuclide inventory obtained with RESNUCLE for arbitrary irradiation profiles and decay times.

2002 – Two step method:

The offline code has been adapted for online use, each time a residual nucleus is produced during a particle cascade. This allows storing information on radio-nuclides for certain irradiation parameters and cooling times into an external file. This information can then be read in order to compute residual dose rates due to induced radioactivity (two-step method). Results were benchmarked in numerous irradiation experiments.

2004 - Online:

This capability has been implemented into FLUKA with an exact analytical solution of the Bateman equations describing activity build-up and decay during irradiation and cooling down, for arbitrary irradiation conditions.

FLUKA-Implementation – *History - 2*

The generation and transport of decay radiation (limited to γ , b-, b+, X-rays, and Conversion Electrons emissions for the time being) is now possible during the same simulation which produces the radio-nuclides (one-step method). A dedicated database of decay emissions has been written, using mostly information obtained from NNDC, sometimes supplemented with other data and checked for consistency.

As a consequence, results for production of residuals, their time evolution and residual doses due to their decays can now be obtained in the same run, for an arbitrary number of decay times and for a given irradiation profile.

FLUKA-Implementation – *Main features*

- up to 4 different decay branching for each isotope/isomer
- all gamma lines down to 0.1-0.01% branching, including X-ray lines following conversion electron emissions
- all beta emission spectra down to 0.1-0.01% branching: the sampling of the beta+/- spectra including screening Coulomb corrections
- Auger and conversion electrons
- Isomers: the present models do not distinguish among ground state and isomeric states (it would require spin/parity dependent calculations in evaporation). A rough estimate (equal sharing among states) of isomer production can be activated in the RADDECAY option.
- Different transport thresholds can be set for the prompt and decay radiation parts, as well as some (limited) biasing differentiation (see later)

Input options

Input options - Overview

Input card: RADDECAY

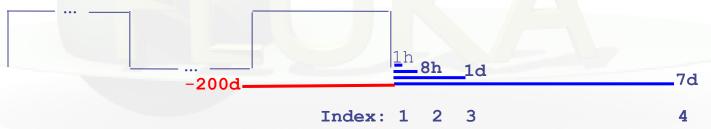
requests simulation of decay of produced radioactive nuclides and allows to modify biasing and transport thresholds (defined with other cards) for the transport of decay radiation

Input card: IRRPROFI

definition of an irradiation profile (irradiation times and intensities)

Input card: DCYTIMES

definition of decay (cooling) times



Input card: DCYSCORE

associates scoring detectors (radio-nuclides, fluence, dose) with different cooling times

Input card: AUXSCORE

allows to associate scoring estimators with dose equivalent conversion factors or/and to filter them according to (generalized) particle identity

Particle Types

Name	Number	Units	Description
DOSE	228	GeV/g	Dose (energy deposited per unit mass)
ACTIVITY	234	Bq/cm ³	Activity per unit volume
ACTOMASS	235	Bq/g	Activity per unit mass
SI1MEVNE	236		Silicon 1 MeV-neutron equivalent flux
HADGT20M	237		Hadrons with energy > 20 MeV
DOSE-EQ	240	pSv	Dose Equivalent (AUXSCORE)

Card: RADDECAY [1/2]

```
* 1) request radioactive decays
RADDECAY
                       1.0
                                                  3.0
                                                                   0000099999
                                                                                             ()
RADDECAY
                                  Decays: Active ▼
                                                                                                        3.0
                                                             Patch Isom:
                                                                         Ŧ
                                                                                              Replicas:
    h/u Int: ignore ▼
                                 h/µ LPB: ignore ▼
                                                                        ignore ▼
                                                                                                        ignore 🔻
                                                                h/u WW:
                                                                                              e-e+ Int:
                                e-e+ WW: ignore ▼
  e-e+ LPB: ignore ▼
                                                                        ignore ▼
                                                                                                        ignore 🔻
                                                             Low-n Bias:
                                                                                            Low-n WW:
                                decay cut: 0.0
                                                                        99999.0
                                                                                          Coulomb corr:
                                                             prompt cut:
```

WHAT(1)
Decays:

= 1 Active radioactive decays activated for requested cooling times

"activation study case": time evolution calculated analytically for <u>fixed</u> (cooling) times. Daughter nuclei as well as associated radiation is considered at these (fixed) times

> 1

Semi-Analogue

radioactive decays activated in semi-analogue mode each radioactive nucleus is treated like all other unstable particles (random decay time, daughters and radiation), all secondary

particles/nuclei carry time stamp ("age")

WHAT(2) > 0

isomer "production" activated

Patch Isom: On

WHAT(3)

number of "replicas" of the decay of each individual nucleus

Replicas: #

Card: RADDECAY [2/2]

RADDECAY

h/µ Int: ignore ▼ e-e+ LPB: ignore ▼ Decays: Active ▼ h/µ LPB: ignore ▼ e-e+ WW: ignore ▼ decay cut: 0.0

Patch Isom: ▼
h/µ WW: ignore ▼
Low-n Bias: ignore ▼
prompt cut: 99999.0

Replicas: 3.0 e-e+ Int: ignore ▼ Low-n WW: ignore ▼ Coulomb corr: ▼

WHAT(4)

h/m Int .. Low-n WW

switch for applying various biasing features only to prompt radiation or only to particles from radioactive decays

9 digits, each responsible for a different biasing Example:

5th digit, e+/e-/gamma leading particle biasing applied 000010000 to prompt radiation only 000020000 to decay radiation only 000030000 to both

Default: 111111111 (or blank as above)

WHAT(5)

decay cut: #
prompt cut: #

multiplication factors to be applied to transport cutoffs

10 digits, first five for decay radiation, second five for prompt radiation (see manual)

Special cases:

0000099999 kill EM cascade for prompt radiation 9999900000 kill EM cascade for residual radiation

Card: IRRPROFI

```
* 2) definition of irradiation pattern

* 180days part/s 185days 180days part/s
IRRPROFI 1.5552E7 5.9175E5 1.5984E7 0.0 1.5552E7 5.9175E5
```

```
180days part/s 185days 180days part/s

IRRPROFI Δt: 1.5552E7 p/s: 5.9175E5

Δt: 1.5984E7 p/s: 0.0

Δt: 1.5552E7 p/s: 5.9175E5
```

Note: Several cards can be combined up to a maximum of 2500 irradiation intervals.

Example (see above):

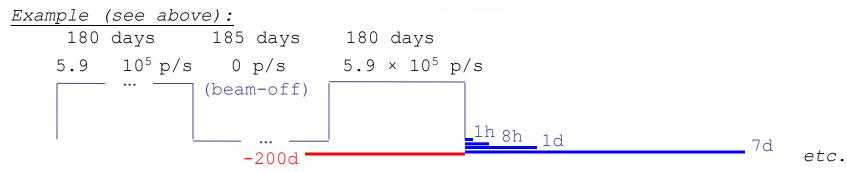
180 days 185 days 180 days
$$5.9 \times 10^5 \text{ p/s}$$
 0 p/s $5.9 \times 10^5 \text{ p/s}$ (beam-off)

Card: DCYTIMES

```
* 3) definition of cooling times
                 1hour
                           8hours
                                        1day
                                                 7days
                                                           1month
                                                                     4months
                 3600.
                           28800.
                                      8.64E4
                                               6.048E5
                                                          2.592E6
 DCYTIMES
                                                                   1.0368E7
      1hour 8hours
                     1day
                           7days 1month 4months
DCYTIMES
                                                      to: 28800.
                              t1: 3600.
                                                                                  8.64E4
                              t4: 6.048E5
                                                      t5: 2,592E6
                                                                                  1.0368E7
```

WHAT(1) – WHAT(6) cooling time (in seconds) after the end of the irradiation t1 .. t6 Note: Several cards can be defined.

Each cooling time is assigned an index, following the order in which it has been input. This index can be used in option DCYSCORE to assign that particular cooling time to one or more scoring detectors. A negative decay time is admitted: scoring is performed at the chosen time "during irradiation"



Card: DCYSCORE [1/2]

* Associate	scoring wit	h differe	nt cooling	times			
DCYSCORE	1.0		Sl	hielding		US	SRBIN
USRBIN	10.0	201.	-70.0	150.0	200.0	5000.0sh	nielding
USRBIN	-250.0	-200.	0.0	80.0	80.0	1.0&	
DCYSCORE	С	ooling t: 3600.	▼			Kind:	USRBIN ▼
		Det: Shield	ing ▼	to Det:	▼	Step:	
USRBIN				Unit:	70 BIN ▼	Name:	Shielding
Type: X-Y-Z	₹	Xmin: -250.0	1	Xmax:	150.0	NX:	80.0
Part: ALL-PA	RT ▼	Vmin: -200.		Ymax:	200.0	NY:	80.0

WHAT(1) Cooling time index to be associated with the detectors

Cooling: # Drop down list of available cooling times

WHAT(4)..WHAT(5) Detector index/name of kind (SDUM/Kind)

Det .. to Det Drop down list of available detectors of kind (Kind)

WHAT(6) step lengths in assigning indices

Step #

SDUM Type of estimator

Kind RESNUCLE, USRBIN/EVENTBIN, USRBDX, USRTRACK...

Units: All quantities are expressed per unit time. For example

RESNUCLE Bq

USRBIN fluence rate / dose rate

Card: DCYSCORE [2/2]

In the semi-analogue decay mode, estimators can include the decay contribution (on top of the prompt one) through association by DCYSCORE with a cooling time index \leq -1.0



Card: AUXSCORE

* associate scoring with dose equivalent conversion factors
AUXSCORE USRBIN PHOTON Target EWT74

AUXSCORE Type: USRBIN ▼ Part: PHOTON ▼ Set: EWT74 ▼
Det: Target ▼ to Det: ▼ Step:

WHAT(1) Type of estimator to associate with

Type: drop down list of estimator types (USRBIN, USRBDX...)

WHAT(2) particle or isotope to filter scoring

Part: # Particle or particle family list. If empty then flair will prompt for Z, A, and State for filtering on specific isotopes

WHAT(4,5) Detector range

Det .. to Det Drop down list to select detector range of type WHAT(1)

WHAT(6) Step in assigning indices of detector range

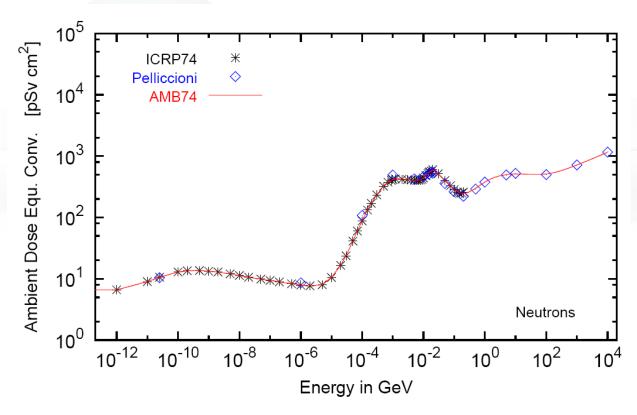
Step: #

SDUM Conversion set for dose equivalent (DOSE-EQ) scoring

Set: Drop down list of available dose conversion sets

Conversion Coefficients

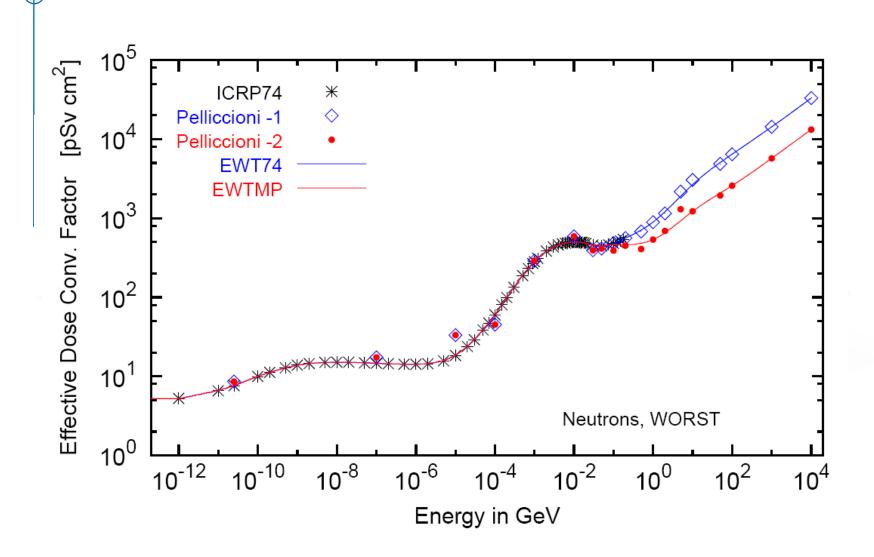
Conversion coefficients from fluence to ambient dose equivalent are based on ICRP74 values and values calculated by M.Pelliccioni. They are implemented for protons, neutrons, charged pions, muons, photons, electrons (conversion coefficients for other particles are approximated by these). AMB74 is the default choice for dose equivalent calculation.



Fluence to effective dose coefficients

- Conversion coefficients from fluence to effective dose are implemented for three different irradiation geometries:
 - anterior-posterior
 - rotational
 - WORST ("Working Out Radiation Shielding Thicknesses") is the maximum coefficient of anterior-posterior, posterior-anterior, rightlateral and left-lateral geometries. It is recommended to be used for shielding design.
- Implemented for radiation weighting factors recommended by ICRP60 (e.g., SDUM=ETW74) and recommended by M.Pelliccioni (e.g., SDUM=EWTMP). The latter anticipate the 2007 recommendations of ICRP.
- Implemented for protons, neutrons, charged pions, muons, photons, electrons (conversion coefficients for other particles are approximated by these)
- Zero coefficient is applied to all heavy ions

Fluence to effective dose coefficients



Card: RESNUCLEi [1/3]

3.0 -26.RESNUCLE 0 0 FLOOR TUN FLOO RESNUCLE Type: All ▼ 26 BIN ▼ TUN_FLOO Unit: Name: FLOOR ▼ Max Z: Max M: Vol:

Scoring of residual nuclei or activity on a region basis

WHAT(1)

type of products to be scored

Type:

- 1.0 spallation products (except from low-energy neutron interactions)
- 2.0 products from low-energy neutron interactions (provided the information is available)
- 3.0 all residual nuclei are scored (if available, see above)
- <= 0.0 resets the default (= 1.0)

WHAT(2)

logical output unit (Default = 11.0)

Unit:

WHAT(3)

Max Z:

Maximum atomic number Z of the residual nuclei distribution

Default: according to the Z of the element(s) of the material assigned

to the scoring region

WHAT(4)

 $Maximum M = N - Z - NMZ_min$

Max M: of the residual nuclei distribution ($NMZ_min = -5$)

Default: maximum value according to the A, Z of the element(s) of the

material assigned to the scoring region.

Card: RESNUCLEi [2/3]

 RESNUCLE
 Type: All ▼
 Unit: 26 BIN ▼
 Name: TUN_FLOO

 Max Z:
 Max M:
 Reg: FLOOR ▼
 Vol:

WHAT(5) scoring region number/name

Reg: (Default = 1.0; -1.0 or @ALLREGS all regions)

WHAT(6) volume of the region in cm³

Vol: (Default = 1.0)

SDUM character string identifying the detector

Name: (max. 10 characters)

Notes:

- 1. In the case of heavy ion projectiles the default NMZ, based on the region material, is not necessarily sufficient to score all the residual nuclei, which could include possible ion fragments
- 2. Residual nuclei from low-energy neutron interactions are only scored if that information is available in the low-energy neutron data set (see Manual)
- 3. Protons are scored, together with ²H, ³H, ³He, ⁴He, at the end of their path

Card: RESNUCLEi [3/3]

```
**** Isotope Yield as a function of Mass Number ****
                (nuclei / cmc / pr)
 A min: 1 - A max: 198
             186 1.5870372E-08 +/-
                                    9.9000000E+01 %
 A:
 Α:
             185 3.7605012E-09 +/-
                                    9.9000000E+01 %
             184 1.4581326E-08 +/-
                                    9.9000000E+01 %
             183 1.0712972E-08 +/-
                                    9.9000000E+01 %
             182 7.4882118E-09 +/-
                                    9.9000000E+01 %
 **** Isotope Yield as a function of Atomic Number ****
 ****
                 (nuclei / cmc / pr)
 Z min: 1 - Z max: 78
             74 5.2413383E-08 +/-
                                    9.9000000E+01 %
 Z:
              42 3.0072785E-07 +/-
                                    9.9000000E+01 %
              41 4.7906228E-08 +/-
                                    9.9000000E+01 %
 Z:
              40 3.7605012E-09 +/-
                                    9.900000E+01 %
 Z:
              38 3.7605012E-09 +/-
                                    9.900000E+01 %
**** Residual nuclei distribution
         (nuclei / cmc / pr)
 A \ Z 68
                   69
                              70
                                        71
                                                   72
                                                             73
                                                                        74
                                                                                  75
                                                                                            76
                                                                                                       77
                                                                                                                 78
186 0.00E+00
                0.00E+00
                           0.00E+00
                                     0.00E+00
                                                0.00E+00
                                                          0.00E+00
                                                                   1.59E-08
                                                                               0.00E+00
                                                                                         0.00E+00
                                                                                                    0.00E+00
                                                                                                               0.00E+00
     +/- 0.0 % +/- 0.0 %
                          +/- 0.0 %
                                    +/- 0.0 %
                                              +/- 0.0 %
                                                        +/- 0.0 % +/-99.0 % +/- 0.0 % +/- 0.0 % +/- 0.0 %
                                                                                                             +/- 0.0 %
                                                                   3.76E-09
185 0.00E+00
               0.00E+00
                          0.00E+00
                                     0.00E+00
                                               0.00E+00
                                                         0.00E+00
                                                                              0.00E+00
                                                                                         0.00E+00
                                                                                                   0.00E+00
                                                                                                              0.00E+00
     +/- 0.0 % +/- 0.0 % +/- 0.0 % +/- 0.0 % +/- 0.0 % +/- 0.0 % +/- 0.0 % +/- 0.0 % +/- 0.0 % +/- 0.0 %
184 0.00E+00
               0.00E+00
                          0.00E+00
                                     0.00E+00
                                               0.00E+00
                                                         0.00E+00
                                                                   1.46E-08
                                                                              0.00E+00
                                                                                         0.00E+00
                                                                                                   0.00E+00
                                                                                                              0.00E+00
     +/- 0.0 % +/- 0.0 % +/- 0.0 % +/- 0.0 % +/- 0.0 % +/- 0.0 % +/- 0.0 % +/- 0.0 % +/- 0.0 %
                                                                                                             +/- 0.0 %
183 0.00E+00 0.00E+00
                          0.00E+00
                                    0.00E+00
                                               0.00E+00
                                                         0.00E+00
                                                                   1.07E-08
                                                                              0.00E+00
                                                                                         0.00E+00
                                                                                                    0.00E+00
     +/- 0.0 % +/- 0.0 % +/- 0.0 % +/- 0.0 % +/- 0.0 % +/- 0.0 % +/- 99.0 % +/- 0.0 % +/- 0.0 % +/- 0.0 %
. . .
```

Card: PHYSICS

Please activate the following two cards if residuals are of interest:

→ switch to activate the evaporation of heavy fragments (up to A=24)

-PHYSICS 3.0 EVAPORAT
-PHYSICS 1.0 COALESCE

special options for coalescence treatment

ISOTOPE 'beam'

to simulate a radioactive source:

Radioactive source of ⁶⁰Co (two main γ-emissions: 1332.5 keV and 1173.2 keV) cylindrical shape, 2cm diameter, 2mm height along z, centre of base of cylinder at origin

BEAM						ISOTOPE
HI-PROPE	27.0	60.0				
BEAMPOS	0.0	0.0	0.1	0.0	0.0	0.0
BEAMPOS	0.0	1.0	0.0	0.2	0.0	0.0CYLI-VOL

request decay by the RADDECAY card

Geometry modifications - 1 Concrete 120 GeV **Stainless steel target** protons 1)|Target only (shielding set to vacuum) Concrete ASSIGNMA BLCKHOLE **EXTVOID** ASSIGNMA **VACUUM** VACTRGT ASSIGNMA SS316L TARGET **VACUUM** ASSIGNMA CONCRETE SHIELDIN 2) Shielding only (target set to vacuum) **ASSIGNMA** EXTVOID BLCKHOLE **ASSIGNMA** VACUUM VACTRGT **ASSIGNMA** SS316L TARGET **VACUUM** CONCRETE ASSIGNMA SHIELDIN 3) Target and shielding BLCKHOLE ASSIGNMA EXTVOID **ASSIGNMA** VACTRGT VACUUM SS316L ASSIGNMA TARGET

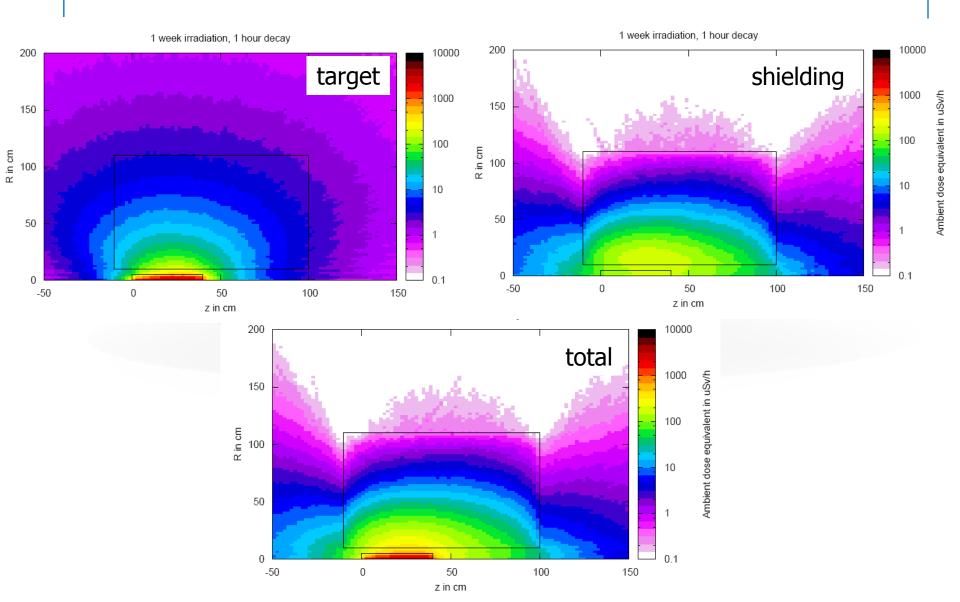
* ..+....5....+....6....+....7..

ASSIGNMA

CONCRETE

SHIELDIN

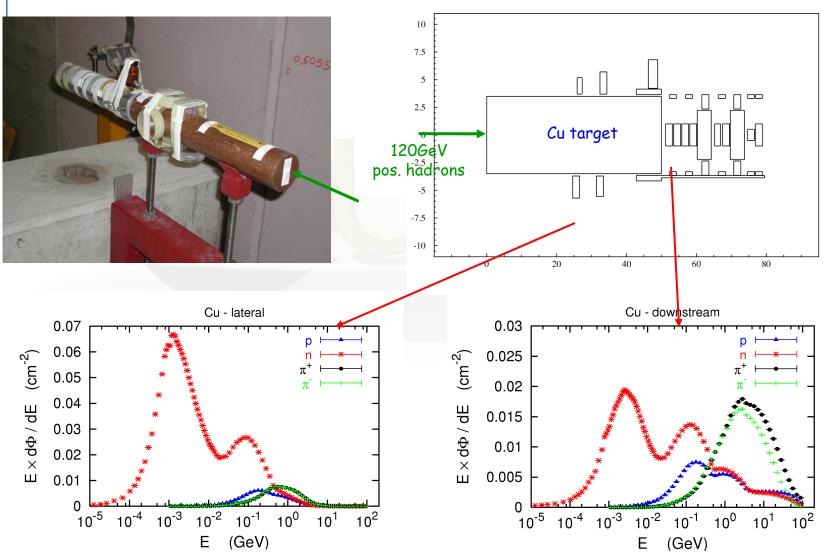
Geometry modifications - 2



Benchmarks

Benchmark experiment

Irradiation of samples of different materials to the stray radiation field created by the interaction of a 120 GeV positively charged hadron beam in a copper target



Benchmark Experiment

Measurement and calculation of

- 1.Specific activities2.Residual dose equivalent rates
 - for different cooling times

Benchmark experiment – *Instrumentation 1*

Low-background coaxial High Precision Germanium detector (Canberra)

- use of two different detectors (90 cm³ sensitive volume, 60% and 40% relative efficiency)

Genie-2000 (Ver. 2.0/2.1) spectroscopy software by Canberra and PROcount-2000 counting procedure software

- include a set of advanced spectrum analysis algorithms, e.g., nuclide identification, interference correction, weighted mean activity, background subtraction and efficiency correction
- comprise well-developed methods for peak identification using standard or usergenerated nuclide libraries. HERE: use of user-generated nuclide libraries, based on nuclides expected from the simulation and material composition

Efficiency calibration with LABSOCS


 allows the creation of a corrected efficiency calibration by modelling the sample taking into account self-absorption inside the sample and the correct detector geometry

Reference: M. Brugger, S. Roesler, et al., Nuclear Instruments and Methods A 562 (2006) 814-818

Benchmark experiment – *Instrumentation 2*

Portable spectrometer Microspec

- NaI detector, cylindrical shape, 5 x 5 cm
- folds spectrum with detector response ("calibrated" with ²²Na source)
- physical centre of detector determined with additional measurements with known sources (⁶⁰Co, ¹³⁷Cs, ²²Na) to be 2.4 cm



Isotope	pe Copper		Iron		Titanium		Stainless Steel			Aluminum			Concrete		
⁷ Be 53.29d	1.47 ± 0.19	М	1.65 ± 0.22		1.50 ± 0.19		0.98 ± 0.24	М	C,N	0.71 ± 0.09		Al	1.17 ± 0.14		O, C
	0.84 ± 0.25		0.90 ± 0.15												
²² Na 2. <i>60y</i>	0.72 ± 0.11		0.70 ± 0.13	М	0.85 ± 0.11					0.76 ± 0.07		Al	0.86 ± 0.09		Ca,(Si,Mg)
²⁴ Na 14.96h	0.42 ± 0.03		0.48 ± 0.02		0.63 ± 0.02		0.37 ± 0.02		Fe,(Cr,Si)	0.81 ± 0.03		Al,Mg	0.62 ± 0.02		Ca,(Si,Al)
²⁷ Mg 9.46m					0.79 ± 0.14	М				1.52 ± 0.25		Al,Mg			
²⁸ Mg 20.91h	0.25 ± 0.04	-	0.23 ± 0.03	-	0.31 ± 0.02	-	0.29 ± 0.10	M-	Fe,Ni,Si)				0.29 ± 0.02	-	Ca,(Si)
²⁸ Al 2.24m	0.25 ± 0.03	-	0.21 ± 0.02	-	0.31 ± 0.02	-	0.29 ± 0.10	M-	Fe,Ni,Si)				0.29 ± 0.03	-	Ca,(Si)
²⁹ AI 6.56m					0.93 ± 0.25	М									
³⁸ S 2.84h					0.60 ± 0.12	-									
^{m34} CI 32.00m			0.91 ± 0.19	М	1.19 ± 0.16		0.77 ± 0.15		Fe,Cr,(Mn)				1.25 ± 0.07		Са
³⁸ Cl 37.24m			0.61 ± 0.08		0.60 ± 0.01		0.58 ± 0.07		Fe,Cr,(Mn)						
³⁹ Cl 55.60m			0.64 ± 0.11	М	0.73 ± 0.08		0.66 ± 0.12		Fe,Cr,(Mn)						
⁴¹ Ar 1.82h	0.39 ± 0.06		0.46 ± 0.05		0.47 ± 0.04	-	0.38 ± 0.05		Fe,Cr,(Mn)				0.98 ± 0.14		Ca
³⁸ K 7.64m													1.76 ± 0.20	-	Ca
⁴² K 12.36h			0.83 ± 0.06		0.95 ± 0.05		0.76 ± 0.09		Fe,Cr,(Mn)				1.21 ± 0.08		Са
⁴³ K 22.30h	0.81 ± 0.10	-	0.77 ± 0.05		0.85 ± 0.03		0.74 ± 0.04		Fe,Cr,(Mn)				1.16 ± 0.05		Ca
⁴⁴ K 22.13m															
⁴⁵ K 17.30m	0.50 . 0.45		0.50 . 0.45		0.70 0.45		0.54 - 0.45		F- 0- (11)				0.70 . 0.15		0-
10			0.56 ± 0.17	М	0.73 ± 0.12		0.51 ± 0.15	M	Fe,Cr,(Mn)				0.79 ± 0.12		Ca
	0.40 ± 0.07	-	1.01 ± 0.14		1.28 ± 0.28	-	0.93 ± 0.15		Fe,Cr,(Mn)				0.00 . 0.00		E- (T)
⁴⁴ Sc 3.93h ^{m44} Sc 58.60h	0.89 ± 0.07		1.06 ± 0.06		0.88 ± 0.05		0.96 ± 0.08		Fe,Cr,(Mn)			F - M -	0.83 ± 0.06		Fe,(Ti)
⁴⁶ Sc 83.79d	0.95 ± 0.12		1.20 ± 0.09		2.13 ± 0.12		1.24 ± 0.09 0.89 ± 0.08		Fe,Cr,(Mn)	1.08 ± 0.17 0.79 ± 0.18		Fe,Mn	1.67 ± 0.22		Fe,(Ti)
47 S c 80.28h	0.81 ± 0.07 1.09 ± 0.14		0.86 ± 0.07 1.17 ± 0.10		0.93 ± 0.08 0.87 ± 0.07				Fe,Cr,(Mn) Fe,Cr,(Mn)			Mn,(Ti,Fe)	0.88 ± 0.10		Fe,(Ti)
⁴⁸ Sc 43.67h	1.09 ± 0.14 1.39 ± 0.16		1.17 ± 0.10	-	1.10 ± 0.04		1.06 ± 0.09 1.42 ± 0.08		Fe,Cr,(Mn)	1.04 ± 0.15		Mn,(Ti,Fe)	1.00 ± 0.09 1.36 ± 0.25		Fe,Ti,(Ca) Fe,Ti,(Ca)
48V 15.07/	1.16 ± 0.08		1.47 ± 0.10		1.10 ± 0.04 1.11 ± 0.07		1.42 ± 0.08		Fe,Cr,(Mn)	1.07 ± 0.13		Fe,Mn	1.63 ± 0.25		Fe Fe
⁴⁸ Cr 21.56h	0.92 ± 0.14		0.97 ± 0.07		1.11 ± 0.07		1.02 ± 0.08		Fe,(Cr)	1.07 ± 0.13		r e, wiii	1.06 ± 0.10	М	
⁴⁹ Cr 42.30m	1.00 ± 0.22	м	1.24 ± 0.12	_			1.02 ± 0.00		Fe,(Cr)				1.00 1 0.23	IVI	
⁵¹ Cr 27.70d	1.06 ± 0.13	121	1.15 ± 0.12		0.64 ± 0.24	М	1.24 ± 0.16		Fe,Cr	0.86 ± 0.16		Fe,Mn	1.33 ± 0.22		Fe
⁵² Mn 5.59d			1.15 ± 0.04		0.01 2 0.21		1.09 ± 0.03		Fe,(Mn)	0.88 ± 0.07		Fe,Mn	1.39 ± 0.07		Fe
^{m52} Mn 21.10m	1.68 ± 0.35		1.24 ± 0.09				1.12 ± 0.10		Fe,(Mn)			,	1.75 ± 0.79	М	Fe
⁵⁴ Min <i>312.12d</i>	1.13 ± 0.12		1.01 ± 0.10				1.08 ± 0.11		Fe,(Mn)	0.96 ± 0.12		Mn, Fe	1.06 ± 0.13		Fe
⁵⁶ Mn 2.58h	0.81 ± 0.06		0.99 ± 0.05				1.33 ± 0.10		Fe	1.53 ± 0.25		Mn	1.03 ± 0.25		Mn,Fe
⁵² Fe 8.28h			1.09 ± 0.13				0.99 ± 0.19	М	Fe,(Mn)						
⁵³ Fe 8.51m															
⁵⁹ Fe <i>44.50d</i>	0.82 ± 0.09														
⁵⁵ Co 17.53h	0.66 ± 0.09		0.76 ± 0.04				1.03 ± 0.05		Fe,Ni						
			1.13 ± 0.10												
⁵⁶ Co 77.27d	1.04 ± 0.08		1.15 ± 0.10				1.37 ± 0.11		Fe,Ni				0.80 ± 0.20	М	Fe
			1.79 ± 0.15												
⁵⁷ Co 271.79d	0.85 ± 0.09		0.38 ± 0.09	М			1.16 ± 0.13		Ni	0.66 ± 0.24	М	Cu,Zn,Ni			
⁵⁸ Co 70.82d			0.31 ± 0.08	М			0.98 ± 0.10		Ni	0.82 ± 0.19		Cu,Zn,Ni			
⁶⁰ Co 5.27y	0.90 ± 0.08														
⁶¹ Co 99.00m															
⁶² Co 90.00s															
⁵⁷ Ni 35.60h	0.76 ± 0.11						1.44 ± 0.07		Ni						
⁶⁵ Ni 2.52h	1.46 ± 0.29														
⁶⁰ Cu 23.70m	0.78 ± 0.08				.										
61Cu 3.33h	0.8/ ± 0.25				.										
⁶⁴ Cu 12.70h ⁶² Zn 9.19h	0.63 ± 0.10				.										
⁶³ Zn 38.47m	1.05 ± 0.23														
⁶⁵ Zn 244.26d	0.62 - 0.00														
€11 Z44.Z0d	0.62 ± 0.08 0.97 ± 0.20														
	0.87 ± 0.20														

R = Ratio FLUKA/Exp

0.8 < R < 1.2

0.8 < R ± Error < 1.2

Exp/MDA < 1

R + Error < 0.8 or

R - Error > 1.2

Reference:

814-818

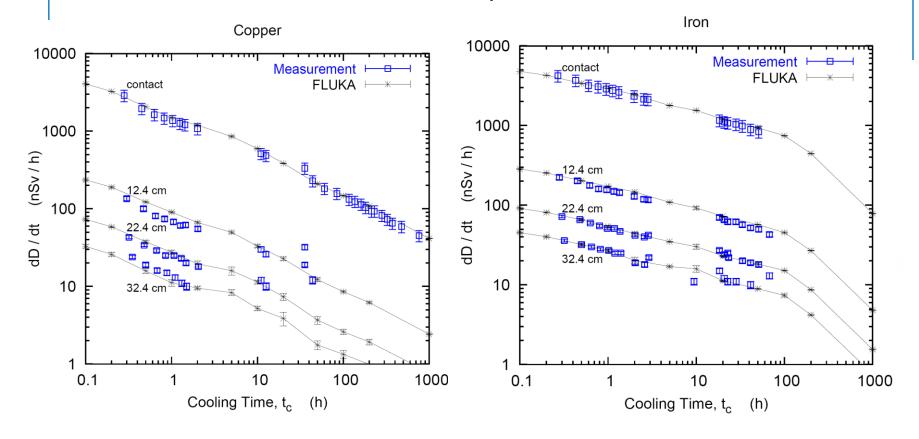
Instruments and Methods A 562 (2006)

M. Brugger, S. Roesler et al., Nuclear

30

Benchmark experiment – *Results 1*

Dose rate as function of cooling time for different distances between sample and detector

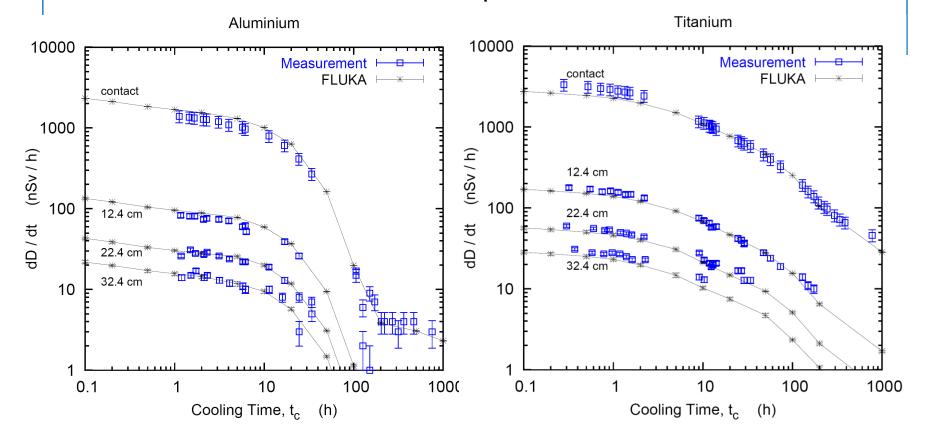


Reference: M. Brugger, S. Roesler et al., Radiat. Prot. Dosim. 116 (2005) 12-15

Benchmark experiment – *Results 2*

Dose rate as function of cooling time

for different distances between sample and detector

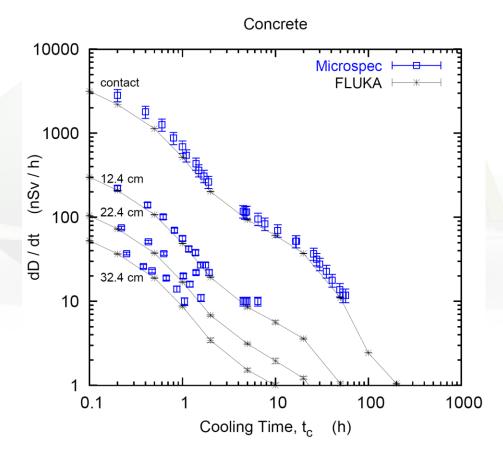


Reference: M. Brugger, S. Roesler et al., Radiat. Prot. Dosim. 116 (2005) 12-15

Benchmark experiment – *Results 3*

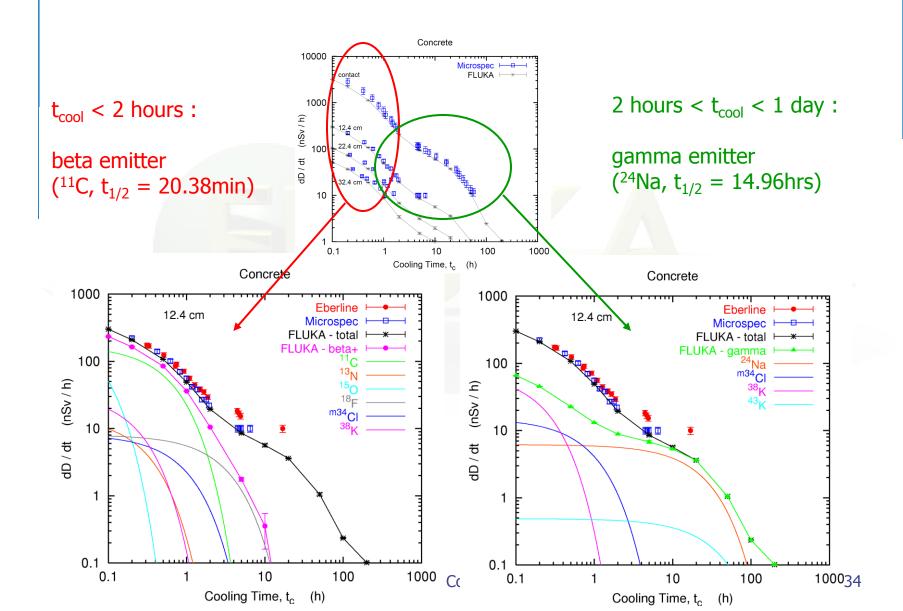
Dose rate as function of cooling time

for different distances between sample and detector



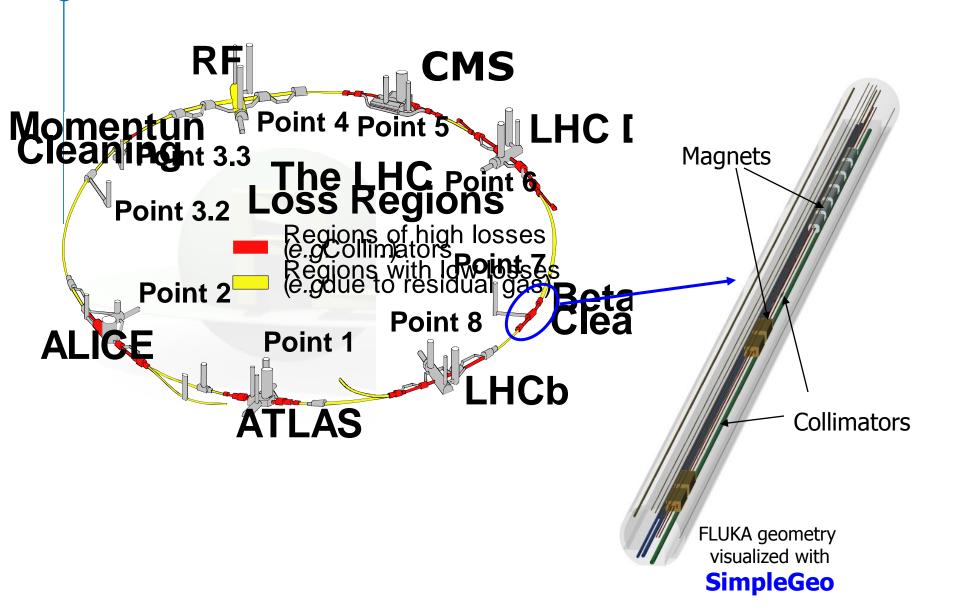
Reference: M. Brugger, S. Roesler et al., Radiat. Prot. Dosim. 116 (2005) 12-15

Benchmark experiment

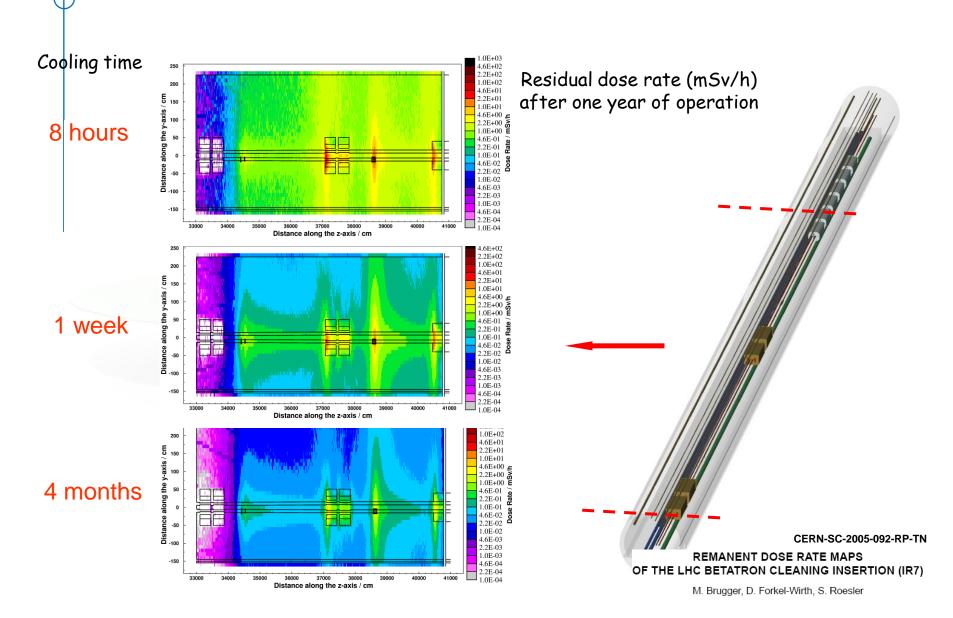


Applications

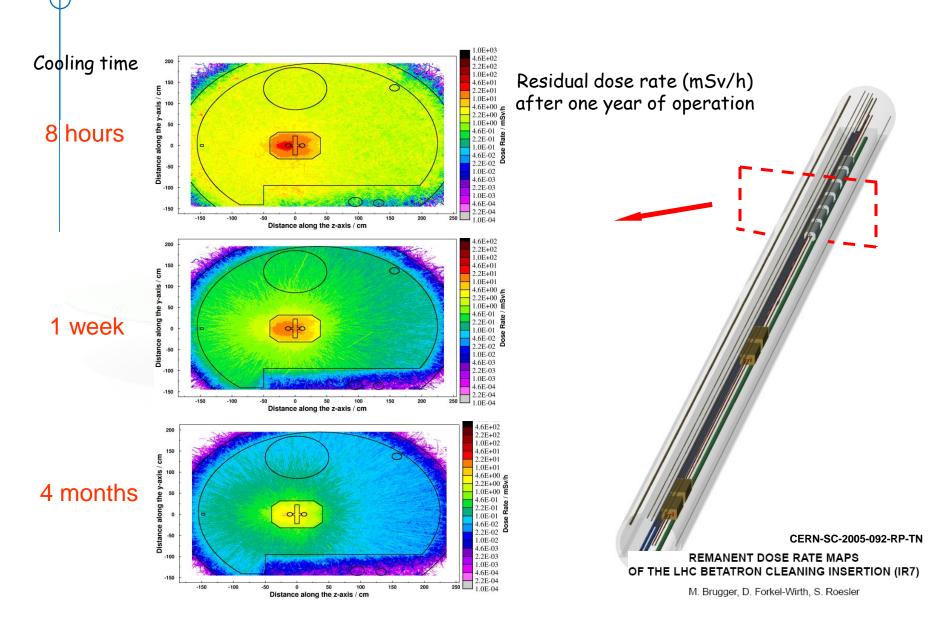
Applications – *LHC collimation region*



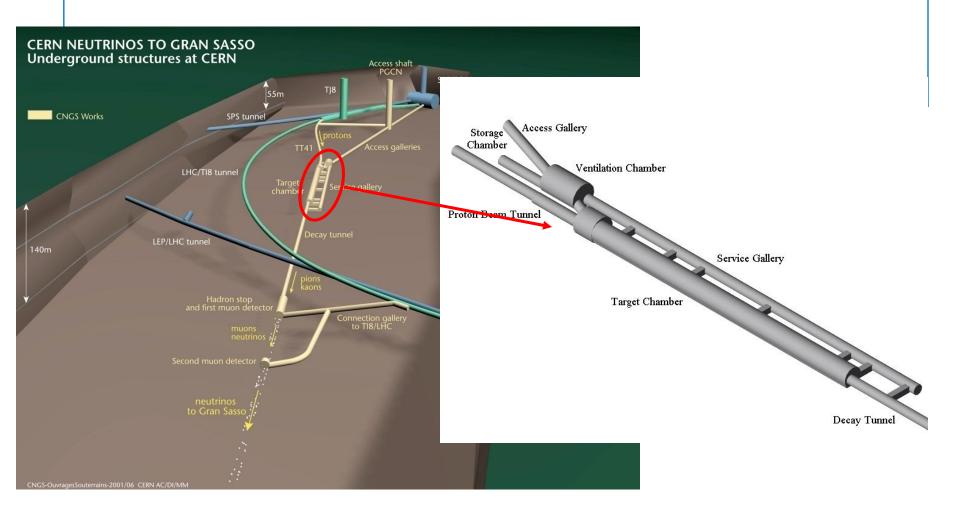
Applications – *LHC collimation region*

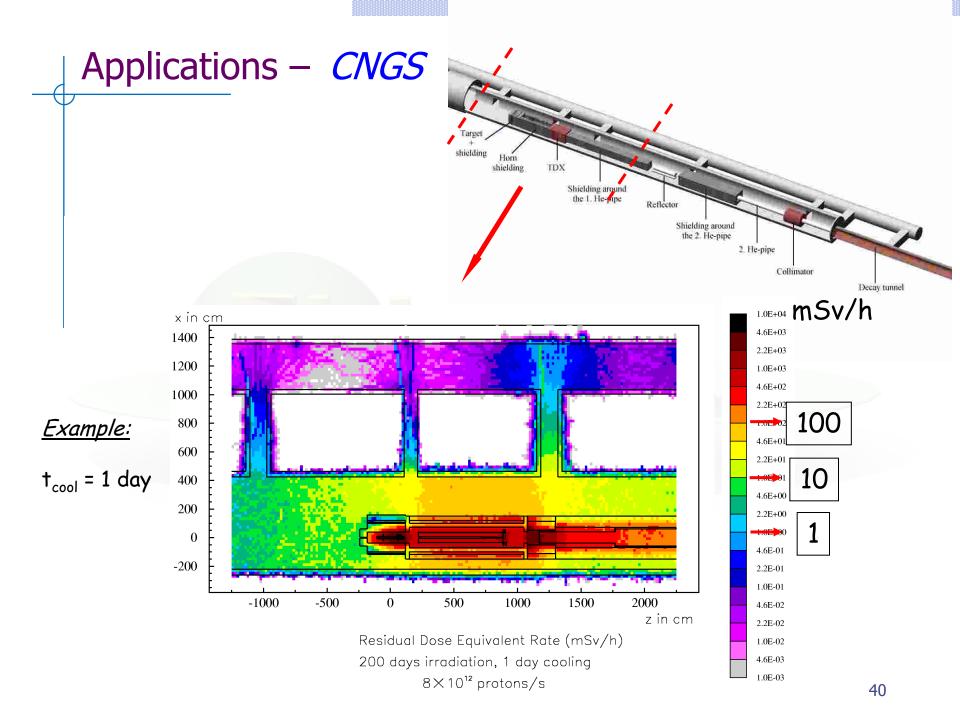


Applications – *LHC collimation region*



Applications – *CNGS*





Applications – *CNGS*

